TO: BOARD OF DIRECTORS

FROM: MICHAEL S. LEBRUN



DATE: OCTOBER 19, 2012

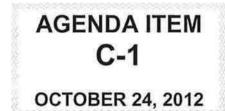
PRESENTATIONS AND REPORTS

- C-1) REPORT ON OCTOBER 10, 2012 REGULAR MEETING CLOSED SESSION Announcement of Actions, if any, taken in Closed Session
- C-2) SHERIFF COMMANDER JAMES TAYLOR Update Report re: South County Law Enforcement and Department News
- C-3) CAL FIRE BATTALION CHIEF BILL FISHER Update Report re: South County Cal Fire Activity and Department News
- C-4) DISTRICT UTILITIES SUPERINTENDENT Update Report re: September 2012 Operations Report
- C-5) DIRECTORS' ANNOUNCEMENTS OF DISTRICT & COMMUNITY INTEREST AND REPORTS ON ATTENDANCE AT PUBLIC MEETINGS, TRAINING PROGRAMS, CONFERENCES, AND SEMINARS. Receive Announcements and Reports from Directors
- C-6) RECEIVE PUBLIC COMMENT ON PRESENTATIONS AND REPORTS PRESENTED UNDER ITEM C AND BY MOTION RECEIVE AND FILE PRESENTATIONS AND REPORTS

T:\BOARD MATTERS\BOARD MEETINGS\BOARD LETTER\2012\PRESENTATIONS AND REPORTS\PRESENTATIONS AND REPORTS_DOCX

TO: BOARD OF DIRECTORS

FROM: MICHAEL S. LEBRUN MSC GENERAL MANAGER



DATE: OCTOBER 19, 2012

OCTOBER 10, 2012 REGULAR MEETING CLOSED SESSION REPORT

ITEM

Announcement of actions, if any, taken during Closed Session at previous Regular Meeting [NO ACTION REQUESTED].

BACKGROUND

The October 10, 2012 Regular Meeting Closed Session included:

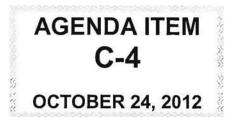
- I. CLOSED SESSION ANNOUNCEMENTS
 - CONFERENCE WITH DISTRICT LEGAL COUNSEL RE: PENDING LITIGATION PURSUANT TO GC §54956.9 SMVWCD VS. NCSD (SANTA CLARA COUNTY CASE NO. CV 770214, SIXTH APPELLATE COURT CASE NO. H032750 AND ALL CONSOLIDATED CASES).
 - 2. CONFERENCE WITH LEGAL COUNSEL RE: PENDING LITIGATION PURSUANT TO GC SECTION 54956.9, WHITLOW/NCSD (CASE # E20112E1116-00-APS FILED WITH THE DEPARTMENT OF FAIR HOUSING AND EMPLOYMENT)
 - CONFERENCE WITH LEGAL COUNSEL PURSUANT TO GOVT. CODE §54956.9(b): Anticipated litigation - 1 case

Staff will report on closed session action taken, if any.

T BOARD MATTERS BOARD MEETINGS BOARD LETTER 2012 PRESENTATIONS CLOSED REPORT. DOCX

TO: BOARD OF DIRECTORS

FROM: MICHAEL S. LEBRUN MAA GENERAL MANAGER



DATE: OCTOBER 19, 2012

SUPERINTENDENT SUMMARY REPORT

ITEM

NCSD Utility Superintendent Tina Grietens Report re Utility Division Monthly Activities [NO ACTION REQUESTED].

BACKGROUND

District Utility Superintendent Tina Grietens will review the monthly operations report covering September 2012.

RECOMMENDATION

Staff recommends that your Honorable Board receive the report.

ATTACHMENTS

A. Utility Division Summary Report

TIBOARD MATTERSIBOARD MEETINGSIBOARD LETTER/2012/PRESENTATIONSISUPER BL DOCX

OCTOBER 24, 2012

1.0

ITEM C-4

ATTACHMENT A

.

Copy of document found at www.NoNewWipTax.com

NIPOMO COMMUNITY

BOARD MEMBERS JAMES HARRISON, PRESIDENT LARRY VIERHEILIG, VICE PRESIDENT ED EBY, DIRECTOR MIKE WINN, DIRECTOR DAN GADDIS, DIRECTOR



SERVICES DISTRICT

STAFF

MICHAEL S. LEBRUN, P.E. GENERAL MANAGER LISA BOGNUDA, ASSISTANT GENERAL MANAGER PETER SEVCIK, P.E., DISTRICT ENGINEER TINA GRIETENS, UTILITY SUPERINTENDENT JON SEITZ, GENERAL COUNSEL

Serving the Community since 1965

148 SOUTH WILSON STREET POST OFFICE BOX 326 NIPOMO, CA 93444 - 0326 (805) 929-1133 FAX (805) 929-1932 Website address: NCSD.CA.GOV

TO: MICHAEL S. LEBRUN, P.E., GENERAL MANAGER

FROM: TINA GRIETENS, UTILITY SUPERINTENDENT

DATE: OCTOBER 18, 2012

SUBJECT: UTILITY DIVISION UPDATE - SEPTEMBER 2012

Southland Wastewater Plant and Utility Yard

TOTAL EFFLUENT TREATED	AVERAGE DAILY FLOW TREATE	
19.602 MILLION GALLONS	0.653 MILLION GALLONS	
60.18 ACRE FEET	2.00 ACRE FEET	

 September monthly average effluent suspended solids requirement (60 mg/l) exceeded, with suspended solids avg. of 62 mg/l; Avg.removal efficiency:83%.

o Effluent biochemical oxygen demand in compliance; Avg. removal efficiency: 84 %

Influent bypass to accommodate facility upgrade 9/26

Blacklake Wastewater Reclamation Facility

TOTAL EFFLUENT TREATED	AVERAGE DAILY FLOW TREATE	
1.310 MILLION GALLONS	0.044 MILLION GALLONS	
4.02 ACRE FEET	0.135 ACRE FEET	

Water Distribution System and Wells

TOTAL PRODUCTION	AVERAGE DAILY PRODUCTION	
81.73 MILLION GALLONS	2.72 MILLION GALLONS	
250.91 ACRE FEET	RE FEET 8.36 ACRE FEET	

Maintenance Program

Maintenance Measure	Goal	August Totals	Annual Totals
Water meter replacement	35 per month; 420/yr	17 meters replaced	282/420 = 67 %
Service and inspect fire hydrants	55 per month; 660 /yr	58 hydrants serviced, inspected and painted	397/660 = 60%

- o SCADA installation began
- Sundale well motor lead burnt 9-17, pulled motor, replaced bearings, balanced motor, replaced burnt wire: back online 9-26
- o Bevington well chlorine injection pump purchased
- o Cleaned collection system trouble spots, jetted in Blacklake area
- Replaced air compressors at Tejas, Woodgreen, Maria Vista, Misty Glen, Honey Grove Lift Stations
- Two water leaks repaired: Branch and January Streets
- Sheared hydrant replaced in front of Vons
- o Video inspection of Blacklake Sewer Collection Completed

Compliance

- Prepared Monthly Distribution System Coliform Monitoring Summary to California Department of Public Health (CDPH) for September 2012
- Letters and analytical results mailed to participants of 2012 Lead and Copper Monitoring Program
- Prepared Monthly Wastewater Monitoring Report for the Blacklake Wastewater Reclamation Facility to California Regional Water Quality Control Board (RWQCB) for August 2012
- Prepared Monthly Wastewater Monitoring Report for the Southland Wastewater Treatment Facility to California Regional Water Quality Control Board (CRWQCB) for August 2012
- Prepared informative bilingual flyer on Fats Oils and Grease (FOG): public information requirement for Sewer System Management Plan compliance
- Accompanied Wallace Group staff for local restaurant grease trap inspection: (FOG) program compliance is administered for the District by the Wallace Group

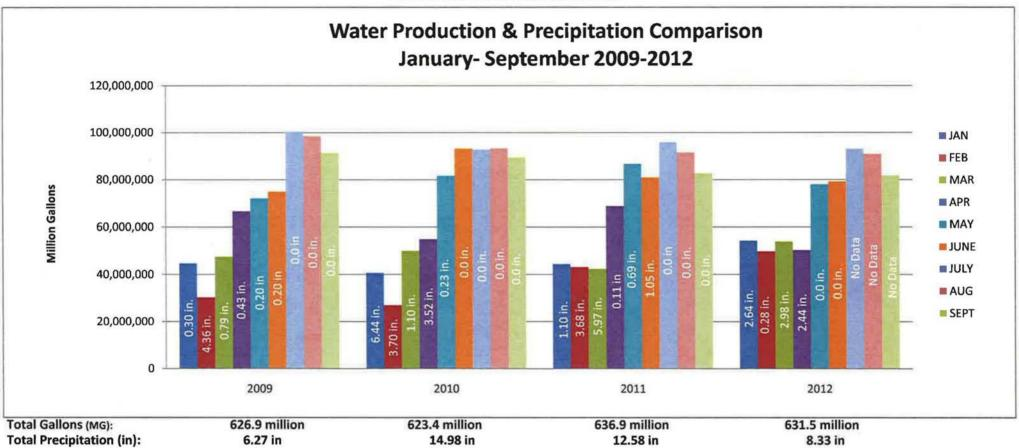
Training

- Annual hearing testing held September 7
- Monthly safety training held September 9th
- Weekly Tailgate Safety training and ongoing online safety
- Staff participated in Water Distribution Operator Grade 1 Exam, 9/15th
- Staff participated in Sewer Collections System Maintenance Exam, 9/28

Meetings:

- Webinar on Sewer System Management Plans 9/20
- Fats Oil and Grease (FOG) coordination meeting with Wallace Group
- Operations update meetings with General Manager: 9/5 and 9/19
- Management coordination meetings: 9/13 and 9/27
- Weekly operations planning meetings
- Board meeting presentation 9/26
- <u>Attachment</u>
 - Water Production Comparison with Precipitation Data: Jan-Sept. 2009-2012

NIPOMO COMMUNITY SERVICES DISTRICT



	Water Production in Million Gallons			
	2009	2010	2011	2012
JAN	44.7 MG	40.7 MG	44.5 MG	54.3 MG
FEB	30.3 MG	27.0 MG	43.1 MG	49.8 MG
MAR	47.6 MG	50.0 MG	42.4 MG	53.9 MG
APR	66.7 MG	54.9 MG	68.9 MG	50.3 MG
MAY	72.2 MG	81.7 MG	86.7 MG	78.0 MG
JUNE	74.9 MG	93.2 MG	80.9 MG	79.3 MG
JULY	100.5 MG	92.9 MG	95.9 MG	93.1 MG
AUG	98.5 MG	93.7 MG	91.7 MG	90.9 MG
SEPT	91.4 MG	89.5 MG	82.7 MG	81.8 MG

	Precipitation in Inches			
	2009	2010	2011	2012
JAN	0.30	6.44	1.10	2.64
FEB	4.36	3.70	3.68	0.28
MAR	0.79	1.10	5.97	2.98
APR	0.43	3.52	0.11	2.44
MAY	0.20	0.23	0.69	0.00
JUNE	0.20	0.00	1.05	0.00
JULY	0.00	0.00	0.00	No Data
AUG	0.00	0.00	0.00	No Data
SEPT	0.00	0.00	0.00	No Data

Jan 09' - Jun 11': averaged from Nipomo Volunteers: Mehlschau & CAL FIRE